PC Dibb Dash - led by PC Dibb, upholding the law in Highburton in the 1860s.

Turn right up the road then

take the next right signposted

by a footpath sign and follow

up the road and through the

house. Follow through to the

garden in front of the large

stone squeeze.

Take the footpath

(marked) to the left

of the Smith's Arms,

opposite Highburton

squeeze at the bottom.

Cross to the stone

My name is PC Dibb Dash, And if there's trouble I'm there in a flash.

Before you ramble round my patch, I'll tell you a tale that recently hatched. As I was walking out one night, I heard a sudden noise.. I thought it must be burglars, And said 'Let's have 'em, boys!' But as I crept round to the back, No burglars did I see, But a man stuck in a hen roost, All a kicking with his feet! Well his head was stuck and arms

His legs all in the air, And so let that be a lesson, If you're stealing eggs, beware!

Keep to the path to the right. Then take the road straight ahead and follow the fence on the right to the path and then follow to the road.

Take the right hand path with the viaduct on the left and up the slope.



Take the path down by the holly hedge. At the bottom of the hill take the left path over the wood stile (signposted) and across to the next wood stile and over the footbridge.

Take the left path and go through 3 more stone squeezes and along the path between the stone walls. Then over another stone stile and along the path and over a wood stile and straight across the field and down the hill to the wood stile.



Highburton is in the Domesday Book, Should you choose to take a look, You'll find it under the letter 'B', Because then it was 'Bertone' you see!

Continue up the

at the top.

Start and finish

Follow the footpath

over the wood stile.

Through the next

the Smith's Arms.

stone squeeze and

back up the path to

path to the wood

Lepton

At the top of the road turn left and then first right.

Go straight across the field to

the stone stile and go left up the

bridleway and continue up the hill.

Green

At the path crossroads in the wood take the right path and continue to the wood stile.



the right then take the footpath to the right down to the house.

Manor Mill

Take the first right turn down

through the stone squeeze and

onto the next stone squeeze.

the bridleway. At the first

footpath sign turn left and



Kirkburton

Through the gateway and follow the hedge to your right to the bottom. Over the stream and take a right - follow the path and go back down to the

Follow the path to the lake and to the wood stile in the distance.

Go through the courtyard.

Take the stone steps to

the right and follow the

wall round to the left.

Since poor old Mrs Fisher, Was washing up the dishes, Things have changed a lot; The sink was made of pot, And the water that you got Was from a bath all steaming hot, The floor was made of wood, And was worn thin by the thud, Of 80 years of feet, Come in running from the street. So when Mrs Fisher slipped one day, Her feet went through the floor! And when people heard her calling, They rushed in through the door, Her legs they could see dangling, Above their upturned heads. And as soon as she was safe and sound They put tiles down instead.

House

Go up the hill across the field diagonally to the ladder stile up and over the wall to the road through the houses.

Go straight across the road, footpath is signposted, and continue to the bridleway. Yew Tre

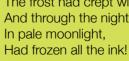
> The people of Highburton Would never miss a feast, And oft the school was empty, And lessons had to cease, As all the boys and girls, Were at the village fair, And though the teacher tried to teach, The kids were never there!


Take a right and continue to the crossroads and straight across.

> Sometimes they were potato picking, Sometimes they all made hay, And when they finally came to school, They couldn't even stay. Because one winter, White with snow, The frost had crept within, And through the night, In pale moonlight,



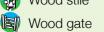














Viewpoint

A 5 mile hilly walk How to get there: By bus: 80, 81, 83, 84, 85 85A from Huddersfield By car: parking limited up Far Dene, off A629 HD8 0QU Bus and train services are correct as of December 2011



Highburton

PC Dibb Dash

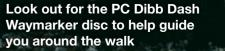


Supported in partnership by:









Walking in the East Peak - www.denbydale-kirkburton.org.uk

When Highburton School began, (It's now the village hall), They raised a whole £600, With help from one and all, And so to say a grateful thanks, They held a grand bazaar, In which they exhibited, Strange things from near and far. One curious exhibition which on that day was shown,

These steps below Highburton Cross, Since in the 14th century, When first these steps had come to be, Calved and cut by the mason's hands, To mark the market in which it stands.

Take the left path over the

stone stile and the right

hand side of the house.

Go over the stone stile

Highburton

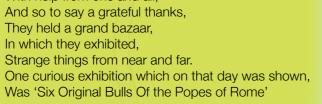
Follow the path across the field

the field to the next wood stile

to the wood stile and across

and onto the stone squeeze.

and cross the road.







Photography - Ian Lumb, Project manager - Michelle Atkinson, Story telling - Ruthie Boycott-Garnett, Sculptor - Dave Bradbury, Graphic design - Kirklees Graphics, Illustration - John McGregor Thanks to: Malcolm McDonald, Geoff Hickey and Robert Barraclough for their work on the Kirkburton Parish Council to initiate these walks.